100 T*i* **MOTION**

TL11 series



Product Segments

• Ergo Motion

TiMOTION's TL11 series lifting columns are specifically designed for use in ergonomic desks and work tables. Using multiple TL series lifting columns with compatible TC series Control Boxes and TH/TDH series controls, work surfaces can be controlled quietly and smoothly with synchronous movement. All Ergo Motion TC series control boxes have a less than 0.1W standby power option that reduces power consumption. Our wide range of columns offer customers the solutions they require to satisfy their working environment project requirements. The TL11 has a three stage telescopic outer tube that is designed for a wide-top, narrow-bottom round appearance.

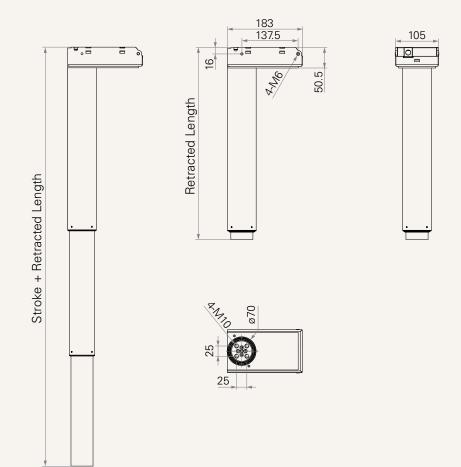
General Features

Maximum load	800N in push	
Maximum speed at full load	33mm/s	
	(with 800N in a push or pull condition)	
Minimum installation dimension	590 / 560(M) mm	
Stroke	650 / 660(M) mm	
Dimension of outer tube	Ø70mm	
Three stage outer tube with round appearance		
With wide top and narrow bottom configuration		



Drawing

Standard Dimensions (mm)



Load and Speed

With Lo	
24V DC	
	58.0 33.0
	6.0

Note

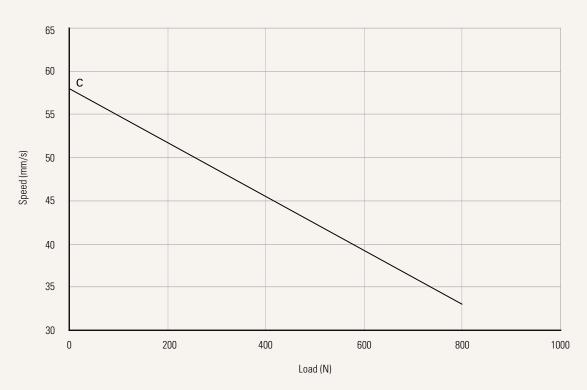
1 This self-locking force level is reached only when a short circuit is applied on the terminals of the motor. All the TiMOTION control boxes have this feature built-in.

2 The numbers above are based on the tested average, please refer to the approval drawing for the final value.



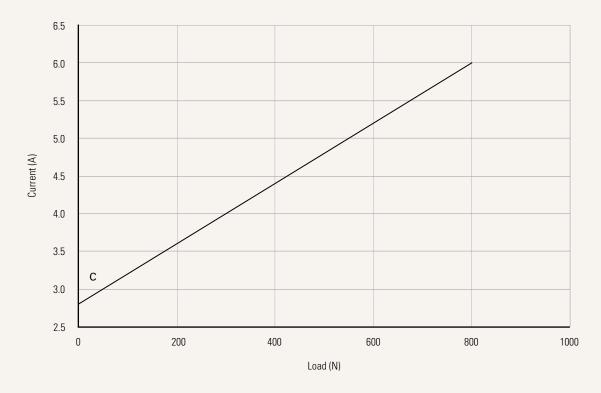
Performance Data (24V DC Motor)

Motor Speed (5200RPM)





Current vs. Load



Note

1 The performance data in the curve charts shows theoretical value.



TL11 Ordering Key

TL11



Version: 20170922-D

Voltage	2 = 24V	
Load and Speed	See page 2	
Stroke & Retracted Length (mm)	<u>See page 5</u>	
Color1 = Black (RAL 9005), black wiper 2 = Grey (RAL 9006), black wiper 3 = White (RAL 9016), black wiper 4 = Special grey (RAL 9022), black wiper	1 = Black (RAL 9005), black wiper	6 = Grey (RAL 9006), grey wiper
		7 = White (RAL 9016), white wiper
		8 = Special grey (RAL 9022), grey wiper
	4 = Special grey (RAL 9022), black wiper	
Motor Housing Step	0 = With	1 = Without
Output Signals	2 = Two Hall sensors	
Connector	1 = DIN 6P, 90° plug	E = MOLEX 8P, plug, standard
<u>See page 5</u>		
Cable Length (mm)	1 = Straight, 500	4 = Straight, 1500
Welding Part	0 = Without	

Note

1 The TL is designed especially for push applications, not suitable for pull applications.

TL11 Ordering Key Appendix



Stroke & Retracted Length (mm)

Foot Assembly	Stroke/Retracted	Stroke/Retracted Length	
	Standard	Μ	
Standard	650/590	660/560	



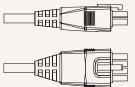
Connector

 $1 = \text{DIN 6P}, 90^{\circ} \text{ plug}$

E = MOLEX 8P, plug, standard



E = MOLEX of, plug, stande



Terms of Use

The user is responsible for determining the suitability of TiMOTION products for a specific application. TiMOTION products are subject to change without prior notice.